# WMC3 SERIES OUTDOOR LIGHTING



WMC3-DL-MCT-BK-DT WMC3-DL-MCT-BR-DT WMC3-DL-MCT-BN-DT WMC3-DL-MCT-WH-DT

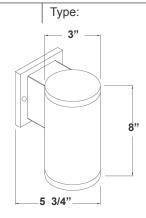


Ideal for general site lighting, walkways, and stairways, alleys, loading docks, doorway, pathway and parking areas

**Customer Name:** 

Project Name:

Note:



3" x 8" x 5-3/4"

## eatures

- Finish: Black, Bronze, Brushed Nickel & White
- Multi CCT (Selectable Switch on the Bottom of the Arm, Protected by Silicon Cover to be Waterproof)
- 7-Year Warranty
- Outdoor Down Light

# **Technical Specifications**

#### **Electrical:**

Voltage: 120V AC Power Factor: >0.90 Wattage: 9W Efficacy: 72 LPW

THD: <20%

### Mechanical:

- Housing: Die-cast Aluminum & Glass
- Finish: Black, Bronze, Brushed Nickel & White
- Maximum Ambient Temperature: -68°F to 104°F
- Suitable for Wet Location

## Lighting:

- Dimming: TRIAC Dimming (Using Standard TRIAC LED Dimmers)
- Total Lumens: 650LM
- Color Temperatures: 3000K/4000K/5000K
- Multi CCT (Selectable Switch on the Bottom of the Arm, Protected by Silicon Cover to be Waterproof)
- Color Rendering Index: CRI ≥ 80
- Rated life: 70,000 hrs
- Beam angle: 45°

## **Applications:**

Ideal for general site lighting, walkways, and stairways, alleys, loading docks, doorway, pathway and parking areas

#### Other Models:

- 18W | 1300LM | WMC3-UDL-MCT-BK-DT
- 18W | 1300LM | WMC3-UDL-MCT-BR-DT
- 18W | 1300LM | WMC3-UDL-MCT-BN-DT
- 18W | 1300LM | WMC3-UDL-MCT-WH-DT



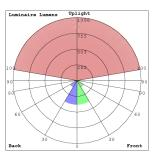


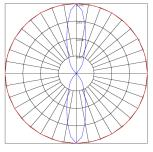






### Photometrics: WMC3-DL-MCT





20 15 10 5 2fc 1fc 20 Area 20'x 20' Mounting Height: 9'

BUG Rating: B1-U5-G0

**Other Views:** 

Black Finish:



Side View



Front View



Back View



Lens View





Side View



Front View



Back View



Lens View

Brushed Nickel Finish:



Side View



Front View



Back View



Lens View

White Finish:



Front View



Back View



Lens View





### Performance Table: wmc3-DL-MCT

MODEL NO.	Wattage	Voltage	Lumens	Color Temp.	BUG Rating	LPW
WMC3-DL-MCT-BK-DT WMC3-DL-MCT-BR-DT WMC3-DL-MCT-BN-DT WMC3-DL-MCT-WH-DT	9W	120V	650LM	3000K/ 4000K/ 5000K	B1-U5-G0	72

# Sample Ordering

**Light Direction Color Temp. Finish** Model Dimming WMC3 DL MCT DT

> BK = Black BR = Bronze BN = Brushed Nickel WH = White

## **Factory-Installed Option:**

Blank = No Option For Accessories OPT-PC-B = FOR 120V-277V PHOTOCELL OPT-EM-WMC-EXT-BR/BN/WH/BK = EXTERNAL BACK BOX

#### **FACTORY-INSTALLED OPTION:**







**OPT-EM-WMC-EXT-BR** (BN/WH/BK) EXTERNAL BACK BOX



