WHCX SERIES Outdoor Lighting

WHCX-48-80W-MCTP

CYLINDER WALL PACK, POWER AND CCT ADJUSTABLE

Multi Color Temperature & Multi Power/Wattage (Selectable)

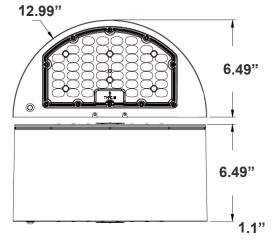


LED Wall Pack Light series can be widely used as Exterior or Interior LED lighting for Hotels, Garages, Commercial Buildings, Public areas, Schools and Hospitals, etc.

Customer Name:

Project Name:

Note: Type:



12.99" (W) x 6.49" (H) x 6.49" (D)

eatures

- High Light Transmittance, Anti-UV and Fire Resistant PC Lens
- 7-Year Warranty

- Die-Cast Aluminum With Powder Coat Finish (Dark
- Multi CCT and Power (Switches are inside fixture)

Technical Specifications

Electrical:

Voltage: 120-277VAC 60Hz Wattage: 48W/64W/80W Power Factor: >0.95 Efficacy: 145 LPW

Mechanical:

- Twist-Lock Zhaga Socket Pre-Installed. See Motion Sensor Accessories
- Die-Cast Aluminum With Powder Coat Finish (Dark Bronze)
- DC Button Photocell with ON/OFF switch Included
- Integrated Uplight, Can be Controlled By The Switch. UP: 10% DOWN: 90%
- High Light Transmittance, Anti-UV and Fire Resistant Shatterproof PC Lens
- Operating Temperature: -4°F to 104°F
- Full Cutoff, Dark Sky Compliant
- IP 65, Wet Location
- 7-Year Warranty

Lighting:

- Dimming: 0~10V Dimmable
- Multi CCT and Power (Switches are inside fixture)
- The Type III Distribution Is Used for Wide WalkWays, on Ramps and Entrance Roadways, As Well As Other Long, Narrow Lighting
- Total Lumens: 11600LM Max.
- Color Temperatures: 3000K/4000K/5000K
- Color Rendering Index: CRI ≥ 80
- Rated Life: 70,000 Hrs

Applications:

LED Wall Pack Light series can be widely used as Exterior or Interior LED lighting for Hotels, Garages, Commercial Buildings, Public areas, Schools and Hospitals, etc.

Other Models:

40W | 5800LM | WHCX-24-40W-MCTP












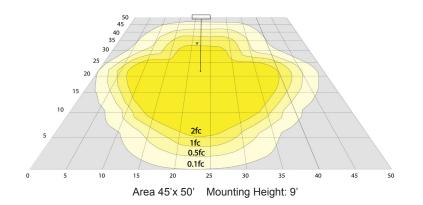




Photometrics: WHCX-48-80W-MCTP



BUD Rating: B0-U0-G1



Other Views:




Side View



Front View



Back View



Integrated Uplight, Can be Controlled By The Switch

Performance Table: whcx-48-80W-MCTP

MODEL NO.	Wattage	Voltage	Lumens	Color Temp.	BUG Rating	LPW
WHCX-48-80W-MCTP	48W 64W 80W	120~277V	6960LM 9280LM 11600LM	3000K 4000K 5000K	B0-U0-G1	145

Sample Ordering

Model Wattage. Wattage. Color Temp.

WHCX -80W MCTP

Factory-Installed Options:

Blank = No Option For Accessories WEC-8RC = OPTIONAL REMOTE

OPT-SEN-3MRLV-5 = PROGRAMMABLE MICROWAVE (BI-LEVEL FOR 80W)

OPT-EM-WHCX-80W = EMERGENCY BACK UP BATTERY

OPT-PC-B = BUTTON

OPT-WP-480V = CHANGE VOLTAGE

OPT-SEN-3MLV-5 = PROGRAMMABLE MICROWAVE (BI-LEVEL FOR 80W)

OPT-CLR-85(BK/GR/SR/WH) = PAINT

OPT-CLR-85MC (260 SET UP FEE PER PROJECT) = PAINT

OPT-TRS-T20 = TAMPER RESISTANT SCREW

FACTORY-INSTALLED OPTIONS:









WEC-3RC

OPT-EM-WHCX-80W





