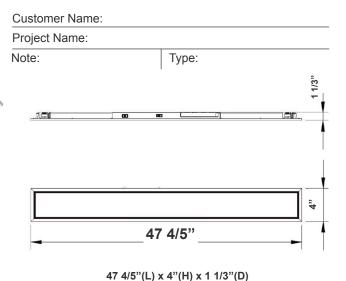
SRL SERIES

Commercial Lighting

WESTGATE
THE FUTURE IS HERE...AND IT'S QUITE BRIGHT!

SRL4-4FT-MCTP
SLOT RECESSED COMMERCIAL LINEAER LIGHTS, 4" WIDE
Mar Multi Color Temperature (Selectable)

This indoor commercial LED Blacklit panel light is ideal for hotels, offices, retail outlets, restaurants, parking garages, storage rooms, conference rooms, education facilities, and more.



Features

- Soft and Wide Light-Emitting
- 50,000 Hours Rated Life
- No infrared rays, No Ultraviolet Radiation, No Thermal Effect
- Earthquake hooks and Suspension Hooks Pre-Installed
- No flickering, No humming, No RF interference
- Multi Color Temperature & Multi Power (Selectable Switch on Back of Fixture)

Technical Specifications

Electrical:

Voltage: AC120V-277V 50/60Hz

Power Factor: >0.90Wattage: 20W/30W/40W

Efficacy: 110 LPW

Fixture Operating Voltage: 36VDC

Rated Input Current (mA): 337/ 253/ 168mA

Total Harmonic Distortion: ≤ 20 %

Mechanical:

- White Finish
- Earthquake Hooks and Suspension Hooks pre-installed
- External driver mounted on top
- Operating Temperature: -68°F~104°F
- Surge Protector: 1KV, 2.5KV
- Rated life: 50,000 hrs

Lighting:

Dimmable: 0~10V Dimming

Total Lumens: 4400LM Max.

Color Temperatures: 3000K/4000K/5000K

Multi CCT & Multi Power

(selectable switch on back of fixture)Color Rendering Index: CRI ≥ 80

Beam Angle: 110°

Beam Angle: 110°5-Year Warranty

Applications:

 Ideal for hotel, offices, retail outlets, restaurant, parking garages, storage room, conference room, education facilities and more.

Other Models:

• 20W | 2200LM | SRL4-2FT-MCTP • 80W | 8800LM | SRL4-8FT-MCTP

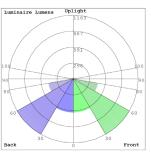


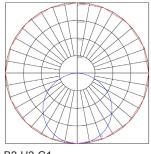


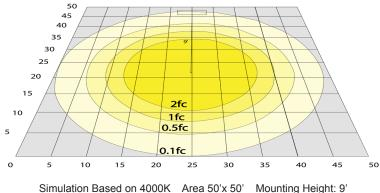




Photometrics: SRL4-4FT-MCTP







BUD Rating: B2-U2-G1

Other Views:





Side View

Front View

Back View

Performance Table: SSRL4-4FT-MCTP

MODEL NO.	Wattage	Voltage	Lumens	Color Temp.	BUG Rating	LPW
SRL4-4FT-MCTP	20W 30W 40W	120~277V	2200LM 3300LM 4400LM	3000K/ 4000K/ 5000K	B2-U2-G1	110

Sample Ordering

Model

Watt/Color Temp.

SRL4

4FT

MCTP

Accessories:

Blank = No Option For Accessories WEC-2DLH-22 = DAYLIGHT HARVESTING WEC-2CPDR-= MOTION SENSOR

WEC-3RC = OPTIONAL REMOTE CONTROL

SRL4-4FT-DWK = 4FT 4IN SLOT RECESSED LINEAR LIGHT DRYWALL MOUNTING KIT

Factory-Installed Options:

Blank = No Option For Accessories

OPT-EM-SRL4 = INTERNAL EMERGENCY BACKUP BATTERY

OPT-FWH-63= 6FT 3-WIRE WHIP OPT-FWH-65= 6FT 5-WIRE WHIP OPT-FWH-66= 6FT 6-WIRE WHIP

ACCESSORIES and MOUNTING KIT:



FACTORY-INSTALLED OPTIONS:







OPT-FWH-63 OPT-FWH-65 OPT-FWH-66



