SDP SERIES LED Retrofit Trims

SDPS2-MCTS

2" SQUARE COMPOSITE RECESSED TRIM, SMOOTH



Multi Color Temperature (Selectable)



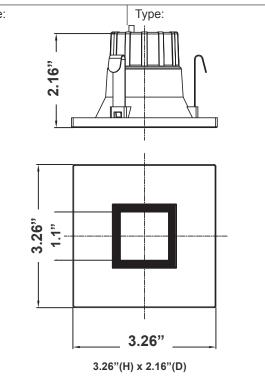
LED retrofit trims have been designed to be a flexible lighting solution for retrofit and new construction applications, Ideal for closets, storage areas, attics, corridors, or general lighting solutions for residential and commercial applications.



Customer Name:

Project Name:

Note:



eatures

- 2" Smooth Recessed Trim
- Multi CCT (Selectable Switch on the Back of the driver)
- 5-Year Warranty
- Composite Polycarbonate

Technical Specifications

Electrical:

Voltage: 120V AC Power Factor: >0.90

Wattage: 7W Efficacy: 85 LPW

Mechanical:

- Composite Polycarbonate, White Finish
- Maximum Ambient Temperature: 104°F
- 8" E26 Adaptor Included
- Rated life: 50,000 hrs
- White Finish
- 5-Year Warranty

Lighting:

- Dimming: TRIAC Dimming (Using Standard TRIAC
- LED Dimmers)
- Total Lumens: 600LM
- Color Temperatures: 2700K/3000K/3500K/4000K/5000K
- Multi CCT (Selectable Switch on the Back of the driver)
- Color Rendering Index: CRI ≥ 90

Applications:

LED retrofit trim have been designed to be a flexible lighting solution for retrofit and new construction applications, Ideal for closets, storage areas, attics, corridors, or general lighting solutions for residential and commercial applications



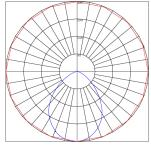


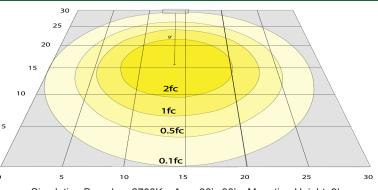




Photometrics: SDPS2-MCT5







BUG Rating: B1-U2-G0

Simulation Based on 2700K Area 30'x 30' Mounting Height: 9'

Performance Table: SDPS2-MCT5

MODEL NO.	Wattage	Voltage	Lumens	Color Temp.	BUG Rating	LPW
SDPS2-MCT5	7W	120V	600LM	2700K/3000K/3500K/4000K/5000K	B1-U2-G0	80

Compatible Dimmer List:

MODEL NO.	BRAND	MODEL NO.	BRAND	MODEL NO.	BRAND
CTCL-153PDH-WH	LEVITON	DW6HD-1BZ	LEVITON	RHCL453PW	LEVITON
DVCL-153P-WH	LEVITON	LIGH ALMOND NO.6672 600W	LEVITON		
DVCL-153PR-WH	LEVITON	WHITE NO.IPL06 600W	LEVITON		
MACL-153M-WH	LEVITON	WHITE NO.6674 600W	LEVITON		
MACL-153MH-WH	LEVITON				

Sample Ordering

Model

Color Temp.

SDPS2 =

MCT5

Accessory:

Blank = No Option For Accessories

E26-CONVERTER = SCREW-IN ADAPTER THAT FITS ANY STANDARD

Factory-Installed Option:

Blank = No Option For Accessories

OPT-EM-DL1EXT = EXTERNAL BATTERY BACKUP

ACCESSORY:



E26-CONVERTER
Includes Medium Base E-26
Screw-in Adapter That Fits Any
Standard

FACTORY-INSTALLED OPTION:



EXTERNAL BATTERY BACKUP



