# POB SERIES Commercial Lighting

#### POB-HB-3FT-56W

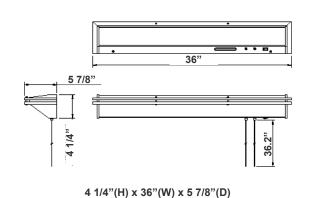
PATIENT OVERBED HEALTHCARE LIGHT WITH PULL CHAIN AND INDICATOR LIGHT



Customer Name:
Project Name:
Note: Type:



The Patient Overbed Healthcare Light from Westgate Mfg offers soft, glare-free illumination with an easy-to-use pull chain for patient control and an integrated indicator light for operational status. Designed for energy efficiency and durability, it ensures long-lasting performance and reduced costs. Ideal for hospitals, nursing homes, and assisted living facilities, this light enhances patient care and satisfaction.



# **Features**

- LED Strip Lights
- 5-Year Warranty
- 50,000 Hours Rated Life

Lens: Frosted Diffuse Polycarbonate Lens

# **Technical Specifications**

#### **Electrical:**

Voltage: 120-277VAC 50/60Hz

Wattage: 20W UP Light, 35W, Down Light, 1W Night

Power Factor: >0.9Efficacy: 50 LPW

### Mechanical:

- White Finish
- Housing: Heavy Die-Formed Steel, White Powder Coated
- Lens Snaps Into The Tabs Of The Housing Fixture
- Mounting: Surface Mount, Wall Mount
- Operating Temperature: -4°F -113°F
- Suitable For Damp Location
- 5-Year Warranty

## **Pull Chain Steps**

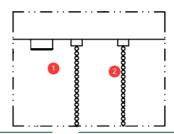
- #1
- On/Off The Night Light
- #2
- 1- Up light
- 2- Downlight
- 3- Up/down on
- 4- Off

## Lighting:

- Total Lumens: 2800LM
- Color Temperatures: 2700K/3000K/4000K
- Color Rendering Index: CRI ≥ 80
- Beam Angle: 120°
- 50,000 Hours Rated Life

### **Applications:**

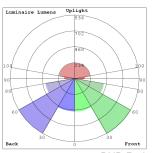
- Hospitals
- Nursing homes
- Assisted living facilities
- Rehabilitation centers
- Hospice care facilities

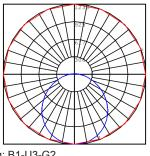






#### Photometrics: POB-HB-3FT-56W





1fc 0.5fc 0.1fc 60W 5000K, Area 45'x 55' Mounting Height: 9'

BUD Rating: B1-U3-G2

**Other Views:** 





Side View

Front View

### Performance Table: POB-HB-3FT-56W

MODEL NO.	Wattage	Voltage	Lumens	Color Temp.	BUG Rating	LPW
POB-HB-3FT-56W	20W UP 35W DOWN	120~277V	5000LM	2700K 3000K 4000K	B1-U3-G2	50

# Sample Ordering

Model	Model		Size		Wattage		
POB	_	НВ	_	3FT	_	56W	

### **FACTORY-INSTALLED OPTIONS:**







OPT-HBC-125SB-WH

OPT-HBC-125TL-WH

OPT-HBC-277TL-WH

# **Factory-Installed Options:**

Blank = No Option For Accessories

OPT-HBC-125TL-WH = NEMA TWIST-LOCK PLUG 8FT, 15A, 125V, WHITE

OPT-HBC-277TL-WH = NEMA TWIST-LOCK PLUG 8FT, 15A, 277V, WHITE

OPT-HBC-125SB-WH = STRAIGHT BLADE PLUG 10FT, 15A,125V, 3-CONDUCTOR 18AWG,WHITE

