# LRS SERIES Outdoor Lighting

LRS-MC-MCT5-P-BR MINI-CONE OUTDOOR WALL SCONCE WITH PHOTOCELL, 5" HEIGHT

MIT Multi Power/Wattage (Selectable)





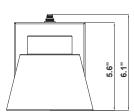


Note:

**Customer Name:** 

Project Name:





LED Seaside Outdoor Wall Lantern with aluminum housing & powder-coated finish, acrylic diffuser. Ideal for general site lighting, residential buildings, doorway, pathway and parking areas.

5 1/2"(W) x 6.1"(H) x 6.45"(D) Back Plate 5"(Diameter)

Type:

# **Features**

- Aluminum Housing and Steel Back Plate
- · Frosted Glass Lens

- 7-Year Warranty
- Multi CCT Switch is Inside Fixture

# **Technical Specifications**

#### **Electrical:**

Voltage: 120V AC 60Hz

Wattage: 10WPower Factor: >0.90Efficacy: 70 LPW

#### Mechanical:

- Photocell Included
- Powder Coated Finish With Glass Cover
- Frosted Glass Lens
- Operating Temperature: -22°F to 104°F
- Wet Location
- 7-Year Warranty
- IP42, Suitable for outdoor use

## Lighting:

Total Lumens: 700LM

Color Temperatures: 2700K/3000K/3500K/4000K/5000K

• Color Rendering Index: CRI ≥ 80

Beam Angle: 90° x 110°
 Rated life: 70,000 Hrs

## **Applications:**

 LED Seaside Outdoor Wall Lantern with aluminum housing & powder-coated finish, acrylic diffuser. Ideal for general site lighting, residential buildings, doorway, pathway and parking areas.

#### Other Models:

• 10W | 700LM | LRS-MC-MCT5-P-WH

• 10W | 700LM | LRS-MC-MCT5-P-BN

10W | 700LM | LRS-MC-MCT5-P-BK

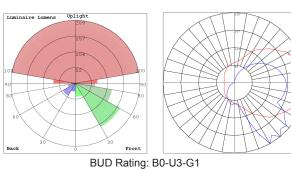


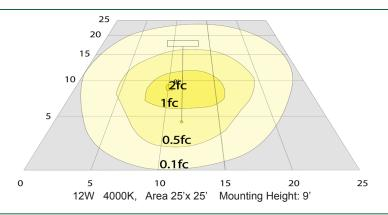






### Photometrics: LRS-MC-MCT5-P-BR





#### **Other Views:**







Front View



**Back View** 

### Performance Table: LRS-MC-MCT5-P-BR

| MODEL NO.        | Wattage | Voltage | Lumens | Color Temp.                               | BUG Rating | LPW |
|------------------|---------|---------|--------|---|------------|-----|
| LRS-MC-MCT5-P-BR | 10W     | 120V    | 700LM  | 2700K<br>3000K<br>3500K<br>4000K<br>5000K | B0-U3-G1   | 70  |

# Sample Ordering

| Model | Style | Color Temp.Photocell |      |   |   | ell | Housing |  |
|-------|-------|----------------------|------|---|---|-----|---------|--|
| LRS - | МС    | ]-                   | MCT5 | _ | Р | _   | BR      |  |

# **Factory-Installed Options:**

Blank = No Option For Accessories
OPT-EM-LRS-MC = EXTERNAL BACK BOX

#### **FACTORY-INSTALLED OPTIONS:**



OPT-EM-LRS-MC

#### Other Model:



LRS-MC-MCT5-P-WH



LRS-MC-MCT5-P-BK





