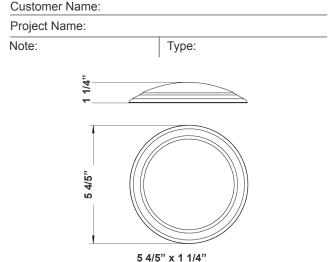
DLS SERIES Residential Lighting

WESTGATE
THE FUTURE IS HERE AND IT'S QUITE BRIGHT!

DLS6-MCT



Disk lights have been designed to be a flexible lighting solution for retrofit and new construction applications, Ideal for closets, storage areas, attics, corridors, or general lighting solutions for residential and commercial applications.



Features

- Die-cast Aluminum. Powder-Coated
- Unique DOB (Driver On Board) LED Board Enclosed in Clear PC cover for Better Damp Location Performance
- Closed Cell Neoprene Foam Gasket
- Multi CCT (Selectable Switch on LED Board Under the Lens)

Technical Specifications

Electrical:

Voltage: 120V AC
Power Factor: >0.90
Wattage: 15W
Efficacy: 67 LPW

Mechanical:

- White Finish
- Die-cast Aluminum. Powder-Coated
- Gasket: Closed Cell Neoprene Foam Gasket
- Fits on 4"Octagonal (4O) or 3"Octagonal (3O) Electrical Boxes
- Recessed Mounting Kit Included for Recessed/Retrofit Installation
- Maximum Ambient Temperature: 104°F
- Rated life: 50,000 hrs

Lighting:

- Lens: White Translucent Acrylic
- LED: Unique DOB (Driver On Board) LED Board Enclosed in Clear PC Cover for Better Wet Location Performance
- Dimming: TRIAC Dimming (Using Standard TRIAC
- LED Dimmers)
- Total Lumens: 1000LM
- Color Temperatures: 3000K/ 4000K/ 5000K
- Multi CCT (Selectable Switch on LED Board Under the Lens)
- Color Rendering Index: CRI ≥ 90
- 5-Year Warranty

Applications:

 Disk lights have been designed to be a flexible lighting solution for retrofit and new construction applications, Ideal for closets, storage areas, attics, corridors, or general lighting solutions for residential and commercial applications

Other Models:

• 9W | 540LM | DLS4-MCT

• 20W | 1200LM | DLS8-MCT

• 25W | 1500LM | DLS10-MCT

• 30W | 1800LM | DLS12-MCT





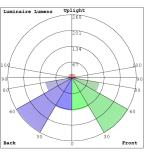


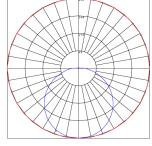






Photometrics: DLS6-MCT





35 30 25 20 15 10 2fc 1fc 5 0.5fc 0.1fc 0 5 10 15 20 25 30 35 Simulation Based on 4000K Area 35'x 35' Mounting Height: 9'

BUG Rating: B1-U2-G1

Other Views:







Side View

Front View

Back View

Performance Table: DLS6-MCT

MODEL NO.	Wattage	Voltage	Lumens	Color Temp.	BUG Rating	LPW
DLS6-MCT	15W	120V	1000LM	3000K/ 4000K/ 5000K	B1-U2-G1	67

Sample Ordering

Model

Color Temp.

DLS6



Factory-Installed Options:

Blank = No Option For Accessories
OPT-EM-DLS6 = MOUNT IN EXTENDED BASE

Example:

1. DLS6-MCT

(FOR DSL6 15W FIXTURE 120V)

2. DLS6-MCT OPT-EM-DLS6 (FOR DSL6 15W FIXTURE 120V) (MOUNT IN EXTENDED BASE)

MOUNTING KIT and OPTION:





Recessed Mounting Kit included

OPT-EM-DLS6

Other Model:



DLS6-MCT-PIR with PIR Motion Sensor



DLS6-MCT-277V 277V Disk Light



