# CDX SERIES OUTDOOR LIGHTING

WESTGATE
THE FUTURE IS HERE...AND IT'S QUITE BRIGHT!

CDX-35-55W-MCTP-WH

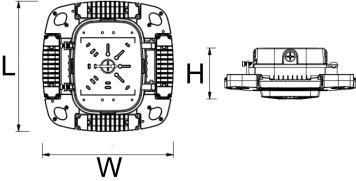
SPEC SERIES POWER & CCT- ADJUSTABLE LED ADJUSTABLE CANOPY/PARKING LIGHTS





Note: Type:

Customer Name: Project Name:



10 3/5"(L) X 10 3/5" (W) X 4 1/2" (H) X 5 1/3"(D)

Ideal for indoor parking lots, commercial buildings, schools, warehouses, retail centers, apartment complexes. Designed for 9 to 16-foot mounting.

## Features

- Housing: Die-cast Aluminum With Prismatic Polycarbonate Lens Redesigned For LED
- Designed for 9 to 16 foot mounting heights

- Factory-Installed Options: Battery Backup, Motion Sensor
- Multi-Power Switch is in the Fixture

# **Technical Specifications**

## **Electrical:**

Input Wattage: 35W/45W/55WInput Current: 0.6A MAX

Input Voltage: 120-277VAC 50/60Hz

Power Factor: >0.90LPW: 120 LM/W

### Mechanical:

- Die-cast Aluminum With White
- Four 1/2" threaded Hubs Located On Four Sides Of the Housing
- Prismatic polycarbonate lens
- Operating temperature: -4°F ~ 104°F
- IP rating: IP65, Wet Locations
- 7-year Warranty

## Lighting:

Dimming: 0~10V dimmableTotal Lumens: 6600LM Max.

Color Temperature: 3000K/4000K/5000K

Color Rendering index: >80

Beam angle: 150°Lifespan: 70000 Hrs

## **Applications:**

- Indoor Parking
- Commercial Buildings
- School
- Warehouses
- Complexes
- Apartment
- Garage

### Other Models:

55W | 6600LM | CDX-35-55W-MCTP-BR







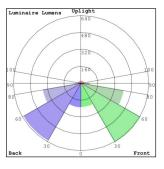


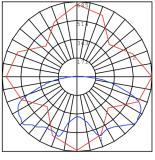




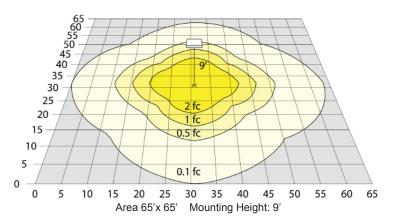


### Photometrics: CDX-35-55W-MCTP-WH





BUD Rating: B1-U2-G1



### **Other Views:**







Side View Front View

Back View

## Performance Table: CDX-35-55W-MCTP-WH

MODEL NO.	Wattage	Voltage	Lumens	Color Temp.	BUG Rating	LPW
CDX-35-55W-MCTP-WH	35W	120~277V	4200LM	3000K 4000K 5000K	B1-U2-G1	120
	45W		5400LM			
	55W		6600LM			

# Sample Ordering

Model Watt			Watt	Color Temp.	Finish		
	CDX	_	35	_	55W	<b>–</b> MCTP <b>–</b>	WH

# **Factory Installed Options**

Blank = No Option For Factory-Installaed
OPT-EM-CDX-55 = INTERNAL EMERGENCY BACKUP BATTERY
OPT-SEN-2MDR-36 = PROGRAMMABLE MICROWAVE BI-LEVEL SENSOR
OPT-PC-B = PHOTOCELL
OPT-CLR-95(BK/GR/SR/WH) = COLOR PAINT
WEC-3RC = OPTIONAL REMOTE CONTROL
OPT-TRS-T20 = TAMPER RESISTANT SCREW

#### **SENSOR AND REMOTE CONTROL OPTIONS**









OPT-EM-FM1INT

WEC-3RC

OPT-SEN-2MD-35

#### **MOUNTING OPTIONS**

