BRL SERIES

RESIDENTIAL LIGHTING

Avail Finish:



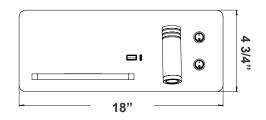
BRL-SHR-WCH-WH
BEDSIDE READING LAMPS WITH BACKLIGHT,

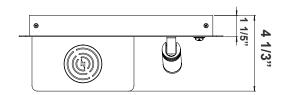


Customer Name:

Project Name:

Note: Type:





18"(W) x 4 3/4"(H) x 4 1/3"(D)

The bedside reading light designed to provide optimal illumination for nighttime reading while maintaining energy efficiency. Featuring a sleek and modern design, this fixture incorporates advanced lighting technology to deliver a focused beam that reduces glare and enhances visual comfort. Elevate your reading experience with this sophisticated lighting solution that perfectly balances functionality and style.

Features

- Horizontal Right Side, White
- Aluminum Housing & PC Lens
- Rated life: 50.000 Hrs

- 5-Year Warranty
- 360° Adjustable Light Head

Technical Specifications

Electrical:

Voltage: 120V AC 50/60Hz

Wattage: 50W MAX. (LIGHT: 10W + USB: 20W+

Wireless Charger 15W)
Power Factor: >0.90
Efficacy: 50 LPW

Mechanical:

- Surface Mount, Horizontal For Right Side of Beds
- Aluminum Housing & PC Lens
- 360° Adjustable Light Head
- Up/down Night Ambient Light With a Separate Switch
- One USB 2 & One USB C Ports. 5V Each.
- Maximum Ambient Temperature: -22°F to 104°F
- IP20 indlor Only
- 5-Year Warranty

Lighting:

Total Lumens: 500LM

Color Temperatures: 3000K

• Color Rendering Index: CRI ≥ 90

Backlight: 7W, 380LM

Beam Angel: 85°

Rated life: 50,000 Hrs

Applications:

The bedside reading light designed to provide optimal illumination for nighttime reading while maintaining energy efficiency. Featuring a sleek and modern design, this fixture incorporates advanced lighting technology to deliver a focused beam that reduces glare and enhances visual comfort. Elevate your reading experience with this sophisticated lighting solution that perfectly balances functionality and style.

Other Models:

• 10W | 500LM | BRL-SHR-WCH-BK

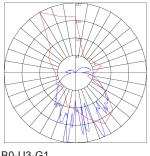


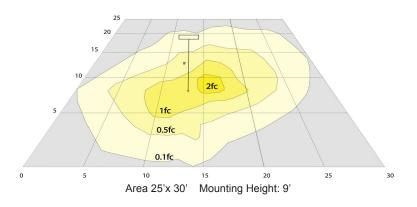




Photometrics: BRL-SHR-WCH-WH







BUG Rating: B0-U3-G1

Other Views:







Top View

Lens View

Night View

Performance Table: BRL-SHR-WCH-WH

MODEL NO.	Wattage	Voltage	Lumens	Color Temp.	BUG Rating	LPW
BRL-SHR-WCH-WH	10W	120V	500LM	3000K	B1-U1-G0	50

Sample Ordering

Model Style Wireless Charge Finish

BRL = SHR = WCH = WH

Other Model: BRL-SHR-WCH-BK







Top View



Night View



Phone: (877) 805-2252 | Fax: (877) 805-2252 www.westgatemfg.com