# Air Pollution Awareness

Reviving the Clean Air Experience to Inspire Action in Local Communities





# **Executive Summary**

#### **PROBLEM**

#### Consistent Dense TRAP, Cognitive Dissonance

In 10 years, Mumbai witnessed a car and motorbike ridership increase by 116%¹ leading to TRAP (Traffic Related Air Pollution) becoming the main consistent source of air pollution in the city.

This consistent exposure to

harmful air quality leads to
complacency and cognitive
dissonance. Without the ability
for residents of Mumbai to
realize what a positive air
quality experience is like, there
is no scope for change.

#### **OPPORTUNITY**

### Fresh Air Day Event and Awareness Campaign

There are two parts to our solution:

- Launch #BombayNayaDelhi
   awareness campaign about
   Mumbai vs Delhi's air quality to
   challenge preconceived
   notions about air pollution
   levels.
  - 2. Organize a clean air
    experience through a
    pedestrianized street. Use the
    funds raised by an art
    exhibition to empower local
    people to create quality
    programs for TRAP reduction.

#### **RESULTS**

#### 12 million people reached and funds raised for NGOs

Throughout the campaign, UNEP will reach 12 million people across Mumbai and challenge their perspective.

The Fresh Air Event will be the catalyst for action and reduce car emissions by 6% for people attending event.

With the art exhibition, we will collect 7M rupees to support local NGOs and their missions to drive change for air pollution in the city.

- 1. Time Of India
- 2. Greenpeace south Asia

### Where We Can Have The Most Impact

#### Mumbai, Maharashtra, India

Mumbai has an unique high socio-spatial segregation. It's also an exponentially growing world centre at risk of an air pollution emergency, next after Delhi.

Mumbai is at the heart of Indian arts and culture. For this reason, projects initiated in Mumbai have seen tremendous expansion throughout India, creating the most impact.

20 M

Population

25 k

Deaths per year due to air pollution

4<sup>th</sup>

Most polluted globally




### The Problem

#### MUMBAI KNOWS ABOUT AIR POLLUTION, BUT SUFFERS FROM COGNITIVE DISSONANCE. 1

Car and motorbike ridership increased by 116% in a decade.<sup>2</sup>

People know about the air quality issues in Delhi, but think Mumbai's air is safer, comparatively.<sup>3</sup>



TRAP is expected to be the main air pollution source by 2030 in Mumbai.<sup>4</sup>

The term air pollution is overused in the media and it has lost meaning and urgency, comparatively to climate change in the west.<sup>5</sup>

- 1. The Mumbaikar (Mumbai 3. Time Of India Resident)
- 2. Time Of India
- 4. Time Of India
- 5. The Guardian

# The Opportunity

#### **Amplifying Accurate Data**

+

# Positive framing through a new experience



# Increased awareness and urgency for action

The goal is to dispel the common myth that Mumbai is far away from an air pollution emergency and far behind Delhi's extremely poor air quality levels. Displaying accurate data representations in public hotspots can inform the most amount of people about the reality of the numbers.

We can combat cognitive
dissonance by creating an
experience of clean air and
showing people the alternative to
the polluted air they experience
daily. We want people to gain
confidence about the fact that it's
possible for Mumbai to evolve and
have this as an everyday reality.

Mumbaikars (Mumbai residents) will drive action after being equipped with key information and a new experience about what air quality can mean for their lives.

UNEP can use profits generated by the solution to invest back in strengthening local NGO processes that will reinforce the public engagement generated by the campaign and transform engagement into meaningful change in local communities.

### The Solution

01

**BOOST AWARENESS** WITH

FACT BASED

COMMUNICATION AGAINST

SOCIAL BIASES.

Full marketing plan

#### **#BombayNayaDelhi\* Campaign**

#### THE BIAS:

In India, the national example of air pollution is **Delhi**, because it has **very visible smog** and **huge media attention**. As a result, Mumbaikars associate air pollution with visible stubble burning smoke and **Mumbai's air seems unaffected.** When the air pollution issue is talked about, there is an inherent **bias to compare it** with Delhi

#### THE SOLUTION:

To solve that issue, we designed the **#BombayNayaDelhi** campaign. This marketing campaign is using the local comparison bias to show that Mumbai's air quality is in fact **very close and more harmful than Delhi**<sup>1</sup>.

The campaign will use <u>5 billboards</u> placed for 2 months on 5 major city transport nodes. We will also take advantage of the local radio culture and high communication efficiency to run the campaign for 14 days on <u>5 different radio channels</u>.

This campaign will impact 12 million people mainly from our target audience of young people between the age of 18-29 as they form future activism in India.

# CAPTURING PUBLIC ATTENTION BY HIGHLIGHTING THE UNUSUAL AIR QUALITY

See Activities



#### **Fresh Air Event**

#### THE CARING PROBLEM:

Awareness does not necessarily lead to action. Caring does.

Our solution aims to fill this gap. Caring about air pollution is particularly complicated as it's an usually **invisible problem** and its **impact is only visible in the long term.** 

#### THE SOLUTION:

To **make the invisible visible**, we're creating an event for people to experience and understand good air quality.

This event, with it's 2.7km<sup>2</sup> of car free area, will remove the a large part of the poor air experience: **noise pollution and car cluttering.** 

It will be held on September 10-11, 3 days after the Blue Sky Day. Participants will be able to experience various activities in this area. The activities will allow people to **take ownership** of their **green spaces and streets** and make them want to **play a part in preserving this experience in the future**.

# USING CREATIVITY TO BE CULTURALLY RELEVANT

# EMPOWER LOCALS TO DRIVE REAL CHANGE.


03

#### **Art Exhibition**

Partner with an artist to create an AI data painting with UNEP's satellite data about Mumbai's air quality pictures, installing the mobile artwork in a public exhibition inside the clean air day event space. The artwork will highlight the gradual settling of pollution effects on mumbai's buildings and landscapes. (Suggested artist: Refik Anadol¹)

Suggested Exhibition fee: 150 rs/person

Funds Raised: 7 million rupees



#### **Result:**

By launching the #BombayNayaDelhi campaign and hosting the clean air day experience, we can raise awareness about air pollution at a mass scale with accurate air quality data. We can also translate that awareness into action with workshops and vendors at the event, while also supporting local initiatives through the funds raised.



### Why a clean air experience?

Removing the most visible and unpleasant cause of air pollution to create a memorable experience



#### **A Growing Global Trend**


More than 400 global cities are implementing car free days and areas<sup>1</sup>, with the vast majority being successful. Bogotá, with a very close HDI (Human Development Index) to Mumbai, has shown great success<sup>2</sup> in implementing this solution. It has more than 72 events around the year, each time bringing together between 1 and 1.5 million residents.



#### **Local Examples of Success**

Happy Street, a Times of India initiative, closed several streets for 3-4 hours in a handful of Indian cities. Results were excellent in Bangalore<sup>3</sup> where a dance festival were hold. Some small street closures were hold in Mumbai and they also led to very positive reactions.<sup>4</sup>

- 1. Car Free Stories
- 2. Car Free Sundays in Bogotá
- 3. Happy Streets
- 4. Be Happy Street Festival



# Executing The Solution

#### PRE-LAUNCH:

- Location
- Partnerships
- Staffing

#### 1. • Choosing the location

- Identify targeted zone to close off (see our suggested location)<sup>1</sup>
- Get government approval for boundaries
- Confirm agreement with stakeholders<sup>1</sup>

#### 2. • Confirm Partners

- Form **partnership with artist(s)** and create timeline, outline of costs, and check-ins along the process<sup>2</sup>
- Outreach to local partners for **integrating fun activities** during the event
- Register environmentally sustainable product selling **vendors** and **food vendors** for booths
- Partner with **NGOs** for tailored education programs for attendees<sup>3</sup>
- Outreach to local **universities and schools** to increase attendance<sup>4</sup>

#### 3. • Staffing

- Hire an event management team (suggested: Earth5R for a global organization originally from Mumbai)<sup>5</sup>

- 1. Stakeholders
- 2. Location Specifics
- 3. Exhibition Partners
- 4. Event Partners
- 5. Education Outreach
- 6. Staffing Plan

#### LAUNCH:

- Marketing
- Hosting The Event

#### POST-LAUNCH:

Platforms For Change

#### 4. \* #BombayNayaDelhi Campaign

- Billboard mockup review by marketing agencies
- Rent 5 billboards to be positioned at locations to target our specific upper-middle-class demographic<sup>1</sup>
- Record and broadcast 30 second radio ads across 5 of the most popular radio stations for 14 days<sup>2</sup>
- Create social media accounts (Twitter, Instagram, TikTok)

#### 5. • Hosting The Event + Monitoring

- Set up the exhibition space
- Set up the outdoor space for NGO and vendor booths, as well as activities
- Monitor the engagement on social media
- Have surveys for people to fill out

Survey

#### 6. • Data + Media To Drive Change

- Throughout the newly open communication channel on media and the public space, invites experts, scientists.
- Promote local initiatives
- Enable the communities to share and use the surveys and data to promote action to the local government
  - 1. Billboard Specifics
  - 2. Radio Specifics

#### Location

#### A tailored suited location for a precise impact.

We are proposing to implement the event in the **Fort district**, one of the historical, cultural, and finance centers of Mumbai. A high concentration of our targeted demographic (upper-middle-class) is working or spending time in this area.

More precisely, the event will take place at the center of a **2.7 km² pedestrian area**, integrating the Cross Maidan Garden and Fashion Street.

2.7km<sup>2</sup>

+100,000

of car free area

of people capacity across 2 days

See the area



#### **Shopping Area**

Fashion street, one of the most popular fashion spots of Mumbai, will be at the center of the car free zone.



#### **Public Transport Connectivity**

The pedestrian area is including 2 bus stations with 39 lines. The iconic Churchgate railway station with more than 500,000 daily passengers is located at 200 meters from the area.



#### **Green Spaces**

The location is centered around the Cross Maidan Garden which is one of the nicest garden of Mumbai. It is already incorporating art with the The Charkha Spinning Wheel.

#### Results

Impressive short term results with exponential long term effects

#### 12 M people aware

Throughout our marketing and awareness campaign, more than 12 Million people will have their perspective on air pollution changed.

#### -6% of cars emission

Our estimations indicate that our event could reduce at least 6% of the car emissions of the total amount of people attending the event.

#### 7M rupees to support local NGOs

Based on our estimations of the amount of people attending to experience the art work for a ticket price of 150 rupees, we would generate 7 millions rupees, which will be given to local NGOs and projects.

#### A fact based understanding & good experience

The campaign will create an understanding in people about the air quality in Mumbai thanks to fact driven points. Not only that, it will also make them associate healthy air quality with an enjoyable experience.



# It's highly impactful and feasible.

#### **Opportune Time**

India is witnessing a **popular trend¹** in activism through communication media, which is made dramatically visible by the visual and mainstream media, aided by the social media and the ICT (information and communication technology) evolution. Our approach of **communicating air pollution visually** is timely placed to call for high public engagement.

#### **Case Studies**

India, which are verbal + visual media communication channels, showcase activism and awareness through different mediums and have reached 733k - 1.12 M citizens on Youtube. Ariel's successful #sharetheload² campaign in India took a stab at gender inequality and went viral in 22 countries in 16 languages.

#### **Leverage Existing Processes**

UNEP's **Urban Air Action Platform** can be leveraged to deliver the comparison between Mumbai and Delhi's air quality on billboards.

Satellite and local monitoring stations' data from the platform could also be used to create Mumbai's air pollution data painting for the exhibition.

- 1. Trends In Activism
- 2. #sharetheload campaign


# What Experts Are Saying

We spoke to people from different backgrounds related to air pollution, to get their perspective on our recommendation. Here's what a few of them said.



#### **Jeffery K Smith**

Senior Advisor for Global Clean Air at the Ella Roberta Family Foundation and consultant for the World Health Organization "Researchers have found that traffic-related air pollution causes four to five times greater deaths compared to road traffic accidents each year. Raising awareness of the invisible threat of air pollution will **empower community leaders and governments to provide clean air choices**. The people will **recognize the benefits** of having and making those choices and actions for improved health and well-being."



#### **Peter Farrington**

Principal Environmental Studies and Research Specialist at Dubai's municipality and Advisory Council Member at World CSR Day 2020, Mumbai "Its greatest strength is recognizing the first 2 steps that must be taken: 1. Raising Awareness about the issue and 2. **Enhancing and/or correcting people's understanding** of how **serious** the issue is in Mumbai." ... "The issue is so very compelling and needs to be solved. One feels that energy in your presentation."

# Questions You Still Might Have

# We're starting a new event. How do we ensure extensive participation from the public?

Local partnerships and targeted marketing will be our edge to reach the most amount of people. Radio and billboards are extremely effective marketing devices in India (add a link to data to back this), and combined with NGOs we can ensure a high attendance rate.

# 2 How can we assess the impact of event? How do we know there is demand for planned and upcoming events?

We have created an **online survey** for people to assess **their experience of the event** and their willingness to attend future events.

Mumbai is the home to **India's Bollywood** and theatre industry with huge Mumbai has **many art galleries** with weekly exhibitions. There are some<sup>1</sup> that feature contemporary art. They would potentially **collaborate** to display the Refik exhibit following the clean air day event in order to **gain more opportunities** for media coverage, community awareness and for artistic and cultural events.<sup>2</sup>

# 3. How will NGOs receive funding through our event?

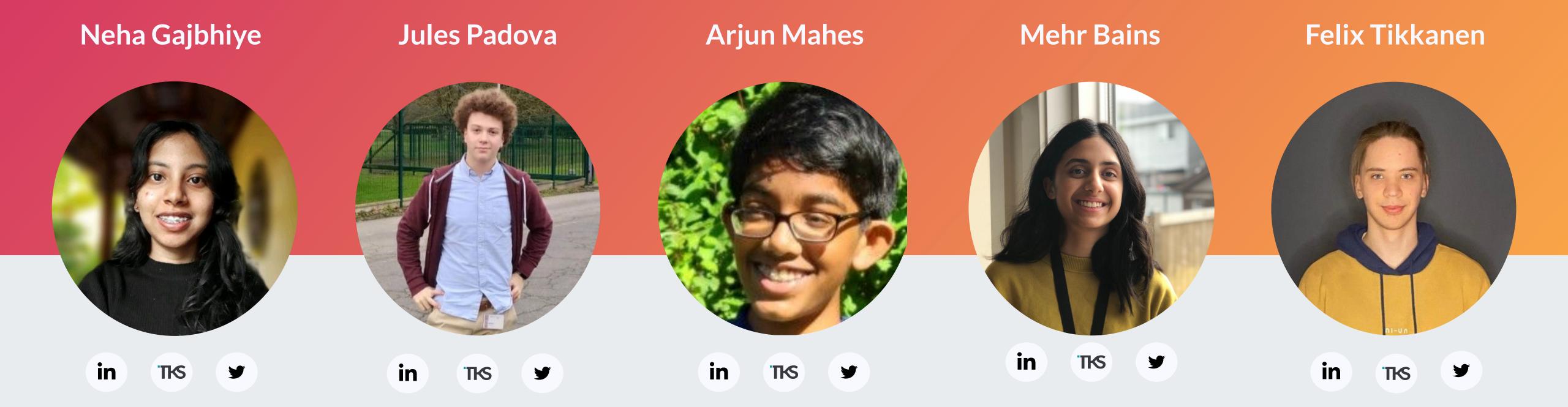
We will select NGOs based on our **current partnership** and form new ones based on the specific NGOs' missions. We can set criteria for national/local NGOs who are willing to take part in the shared commitment.

# How are NGOs going to use the funds to design quality TRAP reduction programs?

The NGOs according to their areas of expertise will design year long projects in line with UNEP's agenda and recruit local team to implement them successfully as and when needed working in collaboration with local governments.

# All The Tiny Details You Might Need

WHERE ELSE HAS THIS SOLUTION BEEN IMPLEMENTED? WHAT'S THE DETAILED MARKETING PLAN? + Marketing Plan **Case Studies** WHO ARE THE POTENTIAL PARTNERS? + WHAT IS THE FINANCIAL PLAN? **Event Partners** Financial Plan WHAT'S THE LOCATION RECOMMENDATION? WHERE CAN THE DETAILED CALCULATIONS BE FOUND? Location Calculations



# Thank you, UNEP!

We're so excited by the work you're pioneering across the developing countries. This has been an eye-opening and exciting learning experience for us. You're tackling a hugely difficult problem; we're so grateful for the opportunity to take a stab at it too! We hope our recommendation was valuable!