395 HYDRAULIC EXCAVATOR

Engine Power (ISO 14396) Operating Weight 405 kW (543 hp) 94 000 kg (207,300 lb)

CAT



Meets U.S. EPA Tier 4 Final, EU Stage V, and Japan 2014 emission standards.

NEXT GENERATION EXCAVATORS

Cat® Next Generation Excavators offer you more choices than ever for your business.

- + MORE MODEL OPTIONS
- + MORE STANDARD TECHNOLOGIES
- + MORE PRICE POINTS

Cat Next Generation Excavators give you new ways to get the most work done at the lowest cost so you can keep more of your hard-earned money.



THE NEW CAT[®] 3955 POWERS THROUGH DEMANDING WORK

More production. More durability. Less maintenance. With more swing torque and stick force and stronger structures than the model it replaces, the new Cat 395 Next Generation Excavator is a groundbreaking rock star. If you want to generate big-time results for your business, put the 395 Next Generation Excavator to work. It is *the* best choice in its size class.

DO MORE WORK

QUICKLY AND EFFICIENTLY

With more structural weight, the 395 can carry bigger buckets. With 10 percent more stick force and 10 percent more swing torque, the excavator will cut through tough material and load it faster than ever before. Cat Payload, offered exclusively from Caterpillar as standard equipment, will help you validate production in real time.





HYDROSTATIC SWING: YOUR COMPETITIVE ADVANTAGE



THE NEW DEDICATED HYDROSTATIC SWING CIRCUIT FROM CATERPILLAR GIVES YOU TWO PRIMARY BENEFITS: HIGH PRODUCTIVITY WITH LOWER OPERATING COSTS.

The exclusive hydrostatic swing circuit has a dedicated bi-directional swing pump, swing motors, charge pump, and charge accumulator. The swing pump supplies oil to the swing motor; the charge pump and charge accumulator prevent cavitation (air bubbles) and overheating. The circuit enables regenerating swing brake energy and independent management of cylinder oil flow, resulting in higher efficiency and smoother, more predictable performance when you multitask with the excavator.



STANDARD TECHNOLOGIES:

CAT PAYLOAD

Cat Payload technology delivers precise load targets with on-the-go weighing, which helps prevent over/underloading and maximizes efficiency. Automated tracking helps you manage production and lower costs. You can even take payload data with you. The monitor's USB port lets you download results from one shift all the way up to 30 days of work so you can monitor progress without an internet connection or VisionLink[®] subscription.



Cat Grade with 2D helps operators reach grade faster. Operators can cut and fill to exact specifications without overcutting. No grade checkers are needed, which makes the work area safer.

AVAILABLE OPTIONAL UPGRADES

Cat Grade with Advanced 2D and Cat Grade with 3D increase productivity and expand grading capabilities.

Grade with Advanced 2D adds in-field design capabilities through an additional 254 mm (10-inch) high-resolution touchscreen monitor.

Grade with 3D adds GPS and GLONASS positioning for pinpoint accuracy. Plus, it's easier than ever to connect to 3D services like Trimble Connected Community or Virtual Reference Station with the excavator's built-in communication technology.

GET MUSCLE WHERE IT MATTERS FOR LONGER SERVICE LIFE



NO MATTER HOW HARD THE WORK, THE 395 WILL CUT THROUGH AND DELIVER.

In fact, the boom, stick, and frame are up to two times stronger than those on the previous model – all to give you reliable performance for the life of your machine.

REINFORCED BOOM, STICK & FRAME

- + INCREASED BOOM TOP AND BOTTOM PLATE THICKNESS
- + REDESIGNED BOOM NOSE BRACKET AND BAFFLE PLATE
- + INCREASED STICK SIDE, BOTTOM, AND BRACKET PLATE THICKNESS
- + INCREASED BASE FRAME AND COUNTERWEIGHT MOUNTING PLATE THICKNESS


MORE REINFORCEMENTS

Cylinder rods are upgraded for enhanced strength and have additional wear rings to reduce oil leaks. The car body has increased baffle plate thickness for longer service life. Track link has increased thickness and larger bolt joints for better bolt retention. Track rollers have a larger shaft diameter to prevent bending and oil leaks and increase the 395's loading capacity, which means more reliable production for you.

HOW BAFFLE PLATES HELP YOU

Did you know baffle plates increase an excavator's strength-toweight ratio? That's why Caterpillar incorporates the plates in high-stress areas like the boom, stick, and frame. More strength without adding significantly more weight means longer service life and faster, more efficient boom and stick response.





The 395's extended and synchronized service intervals, along with reduced hydraulic oil capacity, mean you'll be able to spend more time working and up to 20 percent less in maintenance costs than the previous model.

The excavator is auto lube ready with built-in mounting points; an available auto lube retrofit kit provides additional hardware to mount a grease pump and line guards – all to make the job of lubing safer, cleaner, and trouble free.

KEY MAINTENANCE COST REDUCTIONS:

- + Fuel filters accessible from the upper platform and synchronized to be changed at 1,000 hours.
- + Advanced air intake filter with double the dust holding capacity of the previous air intake filter.
- New hydraulic oil filter with improved filtration and a 3,000 hour replacement interval – 50 percent longer than previous filter designs.
- + New high-efficiency hydraulic fan with programmable automatic reverse function to keep cores free of debris.
- + S•O•SSM ports for quick extraction of fluid samples and more simplified maintenance.

MAKE MANAGING EQUIPMENT EASIER

WITH CAT LINK


Cat Link telematics technology helps take the complexity out of managing your jobsites by gathering data generated by your equipment, materials, and people and serving it up to you in customizable formats.

PRODUCT LINK™

Product Link collects data automatically and accurately from your assets – any type and any brand. Information such as location, hours, fuel usage, productivity, idle time, maintenance alerts, diagnostic codes, and machine health can be viewed online through web and mobile applications.

VISIONLINK

Access information anytime, anywhere with VisionLink – and use it to make informed decisions that boost productivity, lower costs, simplify maintenance, and improve safety and security on your jobsite. With different subscription level options, your Cat dealer can help you configure exactly what you need to connect your fleet and manage your business without paying for extras you don't want. Subscriptions are available with cellular or satellite reporting (or both).



Remote Services is a suite of technologies that improve your jobsite efficiency.

Remote Troubleshoot allows your Cat dealer to perform diagnostic testing on your connected machine remotely, pinpointing potential issues while the machine is in operation. Remote Troubleshoot ensures the technician arrives with the correct parts and tools the first time, eliminating additional trips to save you time and money.

Remote Flash updates on-board software without a technician being present, potentially reducing update time by as much as 50 percent. You can initiate the update when convenient, increasing your overall operating efficiency.



The **Cat App** helps you manage your assets – at any time – right from your smartphone. You can see your fleet location, hours, and other information you need, get critical alerts for required maintenance, and even request service from your local Cat dealer.

STAY COMFORTABLE WITH THE ALL-NEW CAB

Sites where excavators work are typically rugged and challenging. That's why it's important that the 395 cab protects the operator as much as possible from fatigue, stresses, sounds, and temperatures of the job.



SOUND-SUPPRESSED CAB

The cab is sound suppressed and sealed. All controls are located in front of the operator. Getting to critical information and settings is easy with the touchscreen monitor. Shortcut keys make it even easier and include two for entertainment and heating and air conditioning. There is also a shortcut key for apps and functions that you can set.

ALL-AROUND VISIBILITY

The windows give outstanding visibility to the work area. The polycarbonate roof hatch improves visibility above you. Dome and floor welcome lights automatically turn on when the door is opened. Rear and sideview cameras come standard, and a 360° Visibility feature that uses multiple cameras is also available to enhance jobsite safety.

NEW SEAT AND JOYSTICK CONSOLE REDUCE FATIGUE

Comfort and efficiency of movement keep operators productive and alert all shift long. The new standard seat is wide and adjustable for operators of virtually any size. The Deluxe cab package includes a heated air suspension seat; the Premium seat is both heated and cooled. The tip-up console makes getting in and out of the seat easier than ever.

CONNECTIVITY AND STORAGE

Convenience features include Bluetooth® integrated radio, USB ports for charging and phone connectivity, 12V DC outlets, and an AUX port. Cup and bottle holders are easy to reach, and storage spaces are located conveniently throughout the cab.

TOUCHSCREEN MONITOR

Most machine settings can be controlled through the high-resolution touchscreen monitor. It offers 42 languages and is easy to reach from the seat – no twisting or turning.

NEW SMART MODE

Smart mode, one of three power settings, automatically adjusts engine and hydraulic power for the highest fuel efficiency – less power for tasks such as swinging and more power for digging. Operators can set and store their power mode preference using Operator ID; owners can lock in the mode they want their operators to use to help manage fuel consumption.

CUSTOMIZABLE JOYSTICKS

Joystick function can be customized through the monitor. Joystick pattern as well as response can be set to match operator preference.* All preferences are saved with Operator ID and restored at login.

*Not offered in all regions. Consult with your Cat dealer.

KEYLESS PUSH TO START

The 395 uses a keyless push-button engine start. This adds security for the machine by using Operator ID codes to limit and track machine access. Codes can be entered manually, via an optional Bluetooth key fob, or using a smartphone app.

ŝ



ENHANCE SAFETY

FOR YOU AND OTHERS

KEEP YOUR EXCAVATOR SECURE

Use your PIN code on the monitor, the optional Bluetooth key fob, or your smartphone to enable the push-button starting feature.

AVOID TRIPPING

Serrated steps, anti-skid plating, and handrails help ensure you avoid slips and trips – a major contributor to workplace injuries.

AVOID TIPPING

Standard Lift Assist quickly calculates the actual load you are lifting and compares it to the rated load the excavator is capable of handling. Visual and auditory alerts tell you if you are within safe working range or need to take immediate action to avoid tipping.

ILLUMINATE THE JOBSITE

See all around the machine with the premium 360° lighting package. The 1800 lumen lights on the chassis, cab, boom, sides, and rear illuminate the jobsite for operators and ground personnel.



ALL DIRECTION IN



E-WALL SWING



E-WALL FORWARD E-WALL CAB PROTECTION





395

E-WALL CEILING




E-WALL FLOOR

STANDARD 2D E-FENCE TECHNOLOGY

Whether you are using a bucket or a hammer, standard 2D E-fence automatically stops excavator motion using boundaries you set in the monitor for the entire working envelope – above, below, sides, and front. E-fence protects equipment from damage and reduces fines related to zoning or underground utility damage. Automatic boundaries even help prevent operator fatigue by reducing overswinging and overdigging.

INCREASE YOUR PRODUCTIVITY AND PROFIT WITH CAT ATTACHMENTS

You can easily expand the performance of your machine by utilizing any of the variety of Cat attachments. Each Cat attachment is designed to fit the weight and horsepower of Cat excavators for improved performance, safety, and stability.



MORE THAN MACHINES

When you buy Cat equipment, you're getting so much more than the machine. You're also getting the support of a best-inclass dealer network backed by a range of flexible solutions, technology, tools, and more. It's all about support that's built around your success.

- Customer Value Agreements (CVA)
- Cost-saving service and repair options
- Quality parts and precision components
- Financing solutions
- Rental and used equipment

PREVENT HAMMER WEAR AND TEAR

Protect your hammer from overworking. Auto hammer stop warns you after 15 seconds of continuous firing and then automatically shuts it off after 30 seconds – all to prevent wear and tear on the attachment and excavator.

SHEARS

ATTACHMENT TRACKING MADE EASY

The Cat PL161 Attachment Locator is a Bluetooth device that makes finding your attachments and other gear quick and easy. The excavator's on-board Bluetooth reader or the Cat app on your phone will locate the device automatically.



Save more time and energy with the available work tool recognition feature. A simple shake of the attached tool confirms its identity; it also ensures all the attachment settings are correct so you can get to work quickly and efficiently.

TECHNICAL SPECIFICATIONS

See cat.com for complete specifications.

	ENGINE	
Engine Model	Са	at C18
Engine Power – ISO 9249	404 kW	542 hp
Engine Power – ISO 14396	405 kW	543 hp
Bore	145 mm	6 in
Stroke	183 mm	7 in
Displacement	18.1 L	1,105 in ³

ISO 9249 is net power available at the flywheel when the engine is equipped with fan, air cleaner, aftertreatment, and alternator with engine speed at 1,900 rpm.

HYDRAULIC S	YSTEM	
Main System – Maximum Flow – Implement	1064 L/min (x2 pumps)	281 gal/min (x2 pumps)
Maximum Pressure – Equipment – Implement	37 000 kPa	5,366 psi
Maximum Pressure – Travel	35 000 kPa	5,076 psi
Maximum Pressure – Swing	31 000 kPa	4,496 psi

	SWING MECHANISM	
Swing Speed	6.	.3 rpm
Maximum Swing Torque	362 kN·m	267,333 lbf-ft

WEIGHT	S	
Operating Weight	94 000 kg	207,300 lb
• GP boom, R4.4HB2 (14'5") stick, SD 5.2 m double grouser shoes, counterweight with	. ,	900 mm (35")

SERVICE REFILL CA	PACITIES	
Fuel Tank	1220 L	322 gal
Cooling System	71 L	19 gal
Engine Oil (with filter)	67 L	18 gal
Swing Drive	24 L	6 gal
Final Drive (each)	20 L	5 gal
Hydraulic System (including tank)	740 L	196 gal
Hydraulic Tank (including suction pipe)	372 L	98 gal
DEF Tank	80 L	21 gal

DIMENSIO	NS	
Boom	GP 8.4 m	(25'7")
Stick	Reach 4.4	m (14'5")
Bucket	SD 5.2 m ³	(6.8 yd³)
Shipping Height (top of cab)	3670 mm	12'
Handrail Height	3750 mm	12'4"
Shipping Length (boom, stick, bucket installed)	15 090 mm	49'6"
Tail Swing Radius	4840 mm	15'11"
Counterweight Clearance	1640 mm	5'5"
Ground Clearance	830 mm	2'9"
Track Length	6350 mm	20'10"
Track Length to Center of Rollers	5120 mm	16'10"
Track Gauge – Extended	3510 mm	11'6"
Track Gauge – Retracted	2750 mm	9'
Transport Width – Extended – 900 mm (35") Shoes – Without Steps	4450 mm	14'7"
Transport Width – Retracted – 900 mm (35") Shoes – Without Steps	3880 mm	12'9"

WORKING RANGES	AND FORCES	
Boom	GP 8.4 m	ı (25'7")
Stick	Reach 4.4	m (14'5")
Bucket	SD 5.2 m ³	(6.8 yd ³)
Maximum Digging Depth	9670 mm	31'9"
Maximum Reach at Ground Level	14 710 mm	48'3"
Maximum Cutting Height	13 540 mm	44'5"
Maximum Loading Height	9250 mm	30'4"
Minimum Loading Height	3030 mm	9'11"
Maximum Depth Cut for 2440 mm (8'0") Level Bottom	9560 mm	31'4"
Maximum Vertical Wall Digging Depth	6770 mm	22'3"
Bucket Digging Force (ISO)	383 kN	86,100 lbf
Stick Digging Force (ISO)	305 kN	68,540 lbf

AIR CONDITIONING SYSTEM

• The air conditioning system on this machine contains the fluorinated greenhouse gas refrigerant R134a (Global Warming Potential = 1430). The system contains 1.00 kg of refrigerant, which has a CO₂ equivalent of 1.430 metric tonnes.

STANDARD & OPTIONAL EQUIPMENT

Standard and optional equipment may vary. Consult your Cat dealer for details.

САВ	STANDARD	OPTIONAL	BOOMS AND STICKS
n-resolution 254 mm (10") LCD			7.25 m (23'9") Mass boom
chscreen monitor	•		8.4 m (27'7") GP boom
ated seat with air-adjustable suspension	•		10 m (32'10") Reach boom
eluxe only) ated and cooled seat with automatic			2.92 m (9'7") Mass stick
ated and cooled seat with automatic justable suspension (Premium only)	٠		2.92 m (9'7") GP stick
			3.4 m (11'2") Mass stick
ENGINE	STANDARD	OPTIONAL	3.4 m (11'2") GP stick
d start block heaters		•	3.7 m (12'2") GP stick
ree selectable modes: Power, Smart, Eco	•		4.4 m (14'5") HD stick
tomatic engine speed control	•		5.5 m (18'1") HD stick
to 4500 m (14,764 ft) altitude capability	٠		CAT TECHNOLOGY
C (126°F) high-ambient cooling capacity	•		Cat Product Link
°C (-0.4°F) cold start capability	٠		Cat Grade with 2D
Iraulic reverse fan	•		
ıble element air filter with integrated cleaner	•		Cat Grade with Advanced 2D
mote disable	•		Cat Grade with 3D
diesel capability up to B20	•		Cat Payload E-Fence
	-		
HYDRAULIC SYSTEM	STANDARD	OPTIONAL	Lift Assist
artBoom™		•	Remote Services capability
om and stick regeneration circuit	•		SERVICE AND MAINTENANCE
ctronic main control valve	•		Auto lube ready
licated closed loop swing circuit	٠		Grouped location of engine oil and fuel
omatic hydraulic oil warmup	٠		filters
omatic swing parking brake	•		Scheduled Oil Sampling (S•O•S) ports
h performance hydraulic return filter	٠		QuickEvac [™] maintenance ready
o speed travel	•		Electric refueling pump with auto shutoff
hydraulic oil capability	•		SAFETY AND SECURITY
vanced tool control		•	Caterpillar One Key security system
dium-pressure auxiliary circuit		•	Lockable external tool/storage box
ck coupler circuit		•	Lockable door, fuel, and hydraulic tank locks
UNDERCARRIAGE AND STRUCTURES	STANDARD	OPTIONAL	Lockable fuel drain compartment
g variable gauge undercarriage	•		Service platforms with anti-skid plate
ving eye on base frame	•		RH handrail and hand hold
Indard counterweight	•	-	Mirror package
unterweight with removal device		•	Signaling/warning horn
) mm (26") HD double grouser track shoes		•	Ground-level secondary engine shutoff
0 mm (30") HD double grouser track shoes		•	switch
) mm (35") HD double grouser track shoes		٠	Rearview and right-hand-sideview cameras
ELECTRICAL SYSTEM	STANDARD	OPTIONAL	360° visibility
intenance-free 1,400 CCA batteries (×2)	٠		Boom lowering check valve
ntralized electrical disconnect switch	•		Stick lowering check valve
assis light	٠		
boom and cab lights		٠	
3			

Not all features are available in all regions. Please check with your local Cat dealer for specific offering availability in your area. For additional information, refer to the Technical Specifications brochures for the 395 available at www.cat.com or your Cat dealer.

•

OPTIONAL

• • OPTIONAL

•

For more complete information on Cat products, dealer services and industry solutions, visit us on the web at www.cat.com.

VisionLink is a trademark of Trimble Navigation Limited, registered in the United States and in other countries.

Materials and specifications are subject to change without notice. Featured machines in photos may include additional equipment. See your Cat dealer for available options.

©2020 Caterpillar. All Rights Reserved. CAT, CATERPILLAR, LET'S DO THE WORK, their respective logos, Product Link, SmartBoom, S•0•S, "Caterpillar Corporate Yellow", the "Power Edge" and Cat "Modern Hex" trade dress as well as corporate and product identity used herein, are trademarks of Caterpillar and may not be used without permission.

AEXQ2935-00 Build Number: 07A (N Am, Eur, Aus-NZ)

