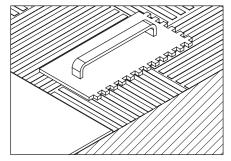
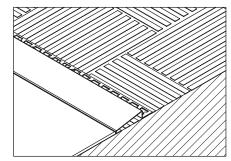


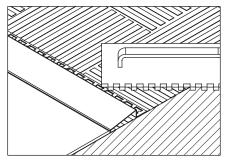
Pick the correct profile according to the flooring thickness.



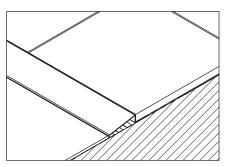
2 Apply joint and place the profiles anchor accordingly.



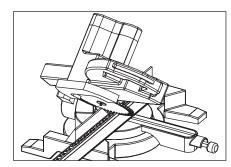
Press the profile until it is fixed to the joint.



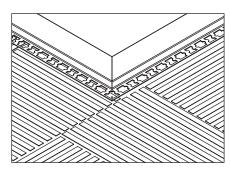
Apply joint to the places where the flooring will be placed.



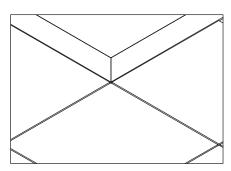
5 Place and align the flooring to the profile.



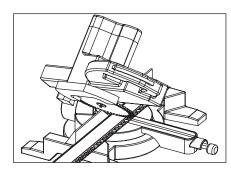
6 Cut profiles 45 degrees for external corners.



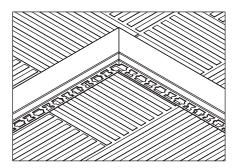
Align the profiles at the external corners and press them into the joint.



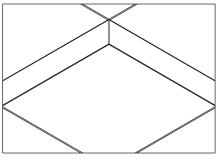
Place and align the flooring to the profile.



9 Cut profiles 45 degrees for internal corners.



Align the profiles at the internal corners and press them into the joint.



Place and align the flooring to the