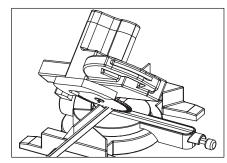


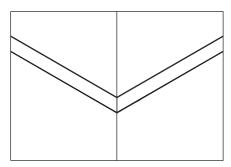
Pick the correct profile according to the tile thickness.



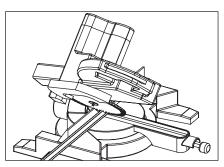
Place the profile between the tiles.



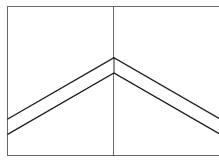
Cut profiles 45 degrees for external corners.



Place the profile between the tiles in external corners. Make sure the profiles are aligned.



5 Cut profiles 45 degrees for internal corners.



6 Place the profile between the tiles in internal corners. Make sure the profiles are aligned.