
The Budgeting Workbook for *Kids*






Prefae

The Budgeting Workbook for kids is simple guide to help kids learn about budgeting and money in a fun and exciting way.

With this guide, you can learn how to make a budget, save and be your own mini money master!









How to Use This Guide

1. Monthly Income: We know you don't work, but fill in any money you get from your parents, birthday gifts, etc.

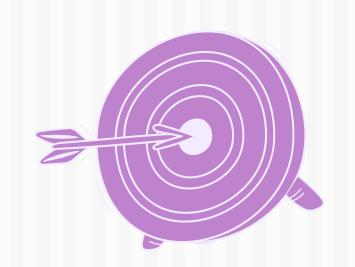


- 2. Monthly Expenses: Record all the things you spend your money on, like snacks, toys, or games.
 - 3. Savings: Save at least 20% of your income every month. It's a great habit to start early.












Monthly Income		
	Amount	







Savings		
	Amount	








INCTA		
Date		10 10 10 1



Monthly Income	
	Amount



Monthly Expenses		
	Amount	



Savings	
	Amount







Date		
Date		

Monthly Income	
	Amount



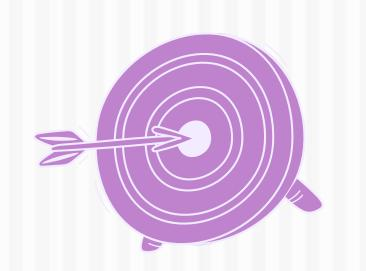
Monthly Expenses	
	Amount



Savings
Amount











Monthly Income		
	Amount	





Monthly	Expenses
	Amount

Savings		
	Amount	







INCTA		
Date		10 10 10 1



Monthly Income		
	Amount	



Monthly Expenses		
	Amount	



Savings		
	Amount	







Date		
Dute:		

Monthly Income		
	Amount	





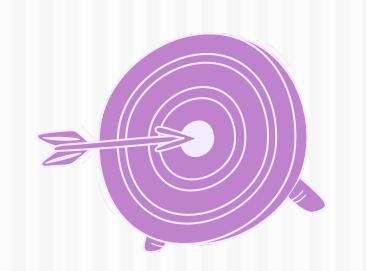
Monthly Expenses		
	Amount	



Savings		
	Amount	










Monthly Income		
	Amount	





Monthly Expenses		
Amount		

Savings		
	Amount	








INCTA		
Date		10 10 10 1



Monthly Income		
Amount		



Monthly Expenses		
	Amount	



Savings		
	Amount	











Monthly Income			
Amount			



Monthly Expenses



Savings		
	Amount	








Date			
DOTE			



Monthly Income		
Amount		



Monthly Expenses		
	Amount	



Savings
Amount





Date		

Monthly Income				
Amount				





Monthly Expenses	
	Amount




Savings	
	Amount





How to set up a Cowrywise account for your *child*.



1. To get started, download the Cowrywise app from the

App Store or Google Play Store.

- 2. Sign up and register with your details.
- 3. Tap on "Build my savings"
- 4. Follow the on-screen instructions to customize your plan according to your kid's financial goals.
- 5. Ensure that all the information is accurate and aligns with your savings goals.
- 6. Choose payment plan and method.
- 7. Yayyy! You've created a savings plan for your child.







in touch!

f © Cowrywise C+2349030000857

Download the Cowrywise App



Scan to download



