

The new way of living.

If you want to live close to campus then it doesn't get much better than this! You can forget about walking back in the dark from your late night study sessions, because not only is it directly opposite the University of Leeds' Laidlaw Library, it's just a few steps from the Parkinson Building, making it the perfect choice for students!

Just up the road you'll find a tesco express, takeaways, cafes, and Leeds most popular sandwich shop, Bakery 164. Plus you'll be just a 10 minute walk to the city centre with a bus stop right outside for those rainy days. Head to Trinity Shopping Centre for a bit of retail therapy, watch a film at the unique

Everyman Cinema or try out one of the city's many escape rooms.

Building features.



0.1km from University of Leeds



1.4km from train station



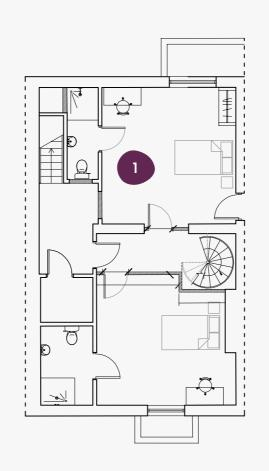
Short walk to city centre



Great transport links



Popular student location



LG



Lower Ground

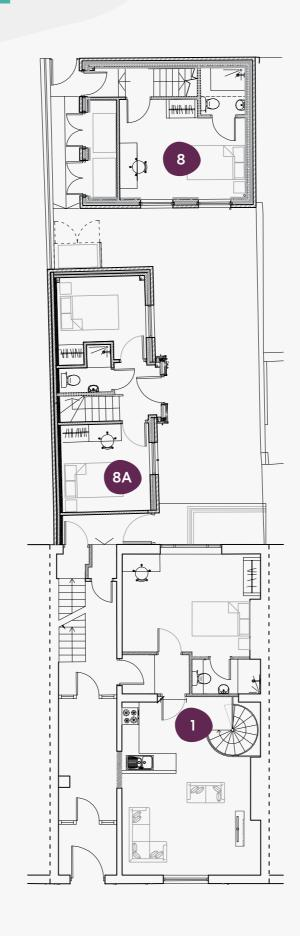
8 Blenheim Terrace, Leeds, LS2 9HZ

Flat

Size (sqm)

1

112.0



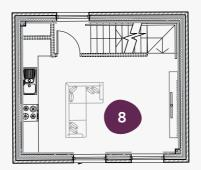
G

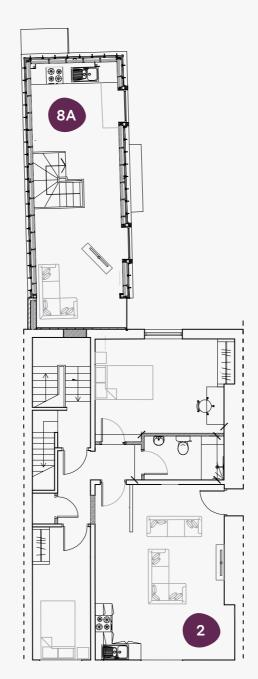



Ground Floor

8 Blenheim Terrace, Leeds, LS2 9HZ

Flat	Size (sqm)
1	112.0
8A	53.4
Q	69.2



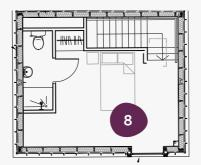


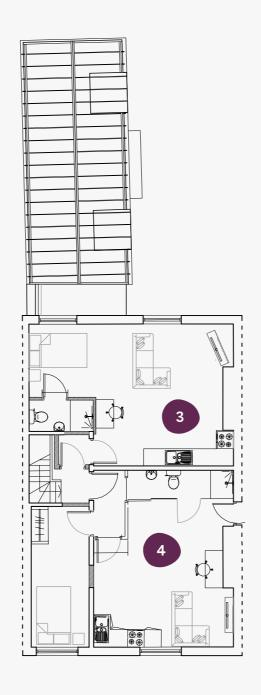


First Floor

8 Blenheim Terrace, Leeds, LS2 9HZ

Flat	Size (sqm)
2	66.6
8A	53.4
8	68.2





2



Second Floor

8 Blenheim Terrace, Leeds, LS2 9HZ

riat	Size (sqm)
3	33.6
4	40.5
8	68.2

